

Tracer Unit

User Manual VI.0

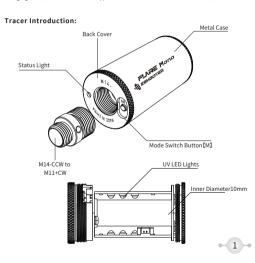
O Establish

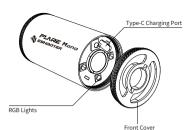
Product Overview

Dear customers,

Thanks for purchasing our FLARE. In order to help you know how to use it better, please kindly ready this manual before using and remember to keep it well.

Package inlcude: 1 x Flare Tracer Unit, 1 x Adaptor(M14-CCW to M11+CW), 1 x Type C Charging Cable, 1 x Allen Wrench (Support white BBs/Green tracer BBs/Gel BBs)





Product Specification

Product Model	V800	Rated Input	5V == 0.5A
Size	54 x 28 mm (LxD)	Standby Current	<6 μΑ
Weight	40 g	Working Current	<800mA
Case Material	Metal	Usage time	≤6h
Temperature Rage	-20°C ~ 60°C	Standby time	≥2Months
Battery Capacity	200mAh	User Age	14+

Twinkle twice

Instructions

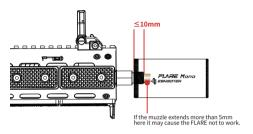


Each time the mode switching button [M] is pressed, function is switched, and the 4 modes are cycled in turn				
Status light	Mode	Status		
•	Flame	420WZ		
•	Tracer with flame	4.0200.0 ***		
•	Tracer	42222		

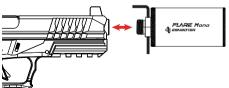
Turn OFF

Installation notes

Please make sure that the inner barrel of the gun does not exceed the barrel thread by 10mm, otherwise it will not work properly.



When installing the M11+ internal barrel pistol, you must use the M14- to M11+ adapter, and use the Allen wrench to tighten the adapter.



Product Notice

Sleep&Active

If the FLARE is not work for 5 minutes, it will automatically go to sleep, and shake the product to activate the device again. (Active shutdown cannot be activated by shaking)

Charge

The Type-C charging port only supports DC 5V power supply ,Please use a regular mobile phone charger or power bank to charge; When charging, the red light is always on. When fully charged, the green light is always on. It takes about 2 hours to fully charge.

Low battery warring

When the battery voltage is too low, the working indicator light will flicker red, which is a low battery alarm reminder, please charge it in time!

Warning

- The interior is a delicate part, please do not disassemble it by yourself
- Unable to use while charging, please unplug the power and restart
- \bullet Do not look directly at the RGB lights after powering on to avoid eyes damage!
- It is forbidden to maliciously use the transmitter to directly irradiate human eyes, and ESHOOTER will not be responsible for the damage caused by this!
- Please turn off in time when not in use. If the battery is not charged for more than 3 months, the battery may be over-discharged and its lifespan will be reduced or even damaged.
- It is forbidden to throw it into the fire, because the battery in the light emitter may explode and pollute the environment.



Declaration of Toxic and Hazardous Substances

	Toxic and Hazardous Substances or Elements							
Parts	Plumbum (Pb)	Mercury (Hg)	Cadmium (Cd)	Chromium VI (Cr6+)	Poly- brominated biphenyls (PBB)	Poly- brominated diphenyl ethers (PBDE)		
Plastic	0	0	0	0	0	0		
Metal	×	0	0	0	0	0		
РСВ	×	0	0	0	0	0		
Other	×	0	0	0	0	0		

■ Indicates that the content of the toxic or hazardous substance is at least in one homogeneous material of the part exceeds the limit requirement by SJ/T11363-2006.

This product complies with RoHS environmental protection requirements: At present, there is no mature technology in the world that can replace or reduce the lead content in electronic ceramics and copper alloys.

FC (E RoHS



warranty cara
Name :
Phone Number:
Email:
Address:
Item Model : FLARE Mono
Inspector:
Date of Production:

Manuants Cand

After Sale Policy

Please keep this warranty card, purchase receipt and product packaging properly. Please present them when after sales service is requested.

- FLARE has 6 months warranty service since the date of purchase.
- 2. If there is any quality issued found under the normal operation (not man-made damaged) while the product has not been disassembled by unauthorised technicians, the product is free for replacement in the first 30 days from the date of purchase.
- To replacement in the insist of ways in the date of potentials.

 3. During the warranty period, if there is a quality defected be found in the normal operation, free repair service is provided after the production is inspected and verified by the authorised technicians. Warranty service does not include the transportation cost and door to door service.
- $4. Warranty is void under the below circumstances, free repair service is no longer provided if, \\ 4.1 User does not follow the instruction menu, mis-installation, storage and use which lead to \\$
- 4.2 Any damage caused by force maieure reasons.
- 4.3 Product failure or damage caused by the disassemble or modification by the unauthorised technicians.
- 4.4 Warranty card or purchase receipt is not provided.
- 4.5 Warranty period is expired.
- Warranty service would be refused to provide if there original warranty card is not presented, the repair record is not consistent with the fact, any alteration or unrecognised description on the warranty card.

FLARE Mana





E-SHOOTER TECHNOLOGY (SHENZHEN) CO.,LTD.

Galaxy World Phase I Tower A, No.1 Yabao Road, Longgang District, Shenzhen, China



support@eshooter-world.com

www.eshooter-world.com













